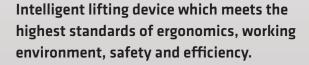
Quick-Lift Rail

**QLR 200i** 



Unique integrated mechanical, electrical, pneumatic swivel enables continuous rotation of end effecor.

Easy to use, thanks to outstanding responsiveness, regardless of load weight.

Exceptional safety is achieved using our intelligent control systems.

High cost efficiency through low power consumption, high reliability and long durability.



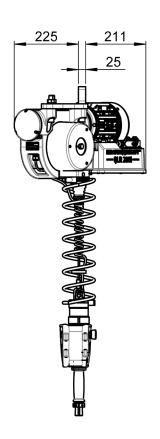


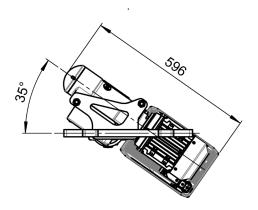
QLR 200i

## Quick-Lift Rail

## 

## **QLR 200i**





TECHNICAL DATA QLR 200i	
Lifting capacity	Max 200 kg
Stroke length	2,7 meter
Lift motor	Stepless servo-controlled asynchronous motor
Weight	41 kg
Power supply	230V, 50-60 Hz, 1-phase with ground protection, 10A
Attachment	The QLR 200i can be mounted in the most types of rail systems. Existing rail systems can often be used.
Manoeuvring	Manoeuvring is done by using a patented control handle or balancing mode. Both options sense the operator's hand/arm movement and give a very exact and smooth speed control.
	Only a small force is needed to engage the up/down motion. When the operator let go of the handle, the up/down motion is immediately stopped.
End effector	End effectors are designed to fit customer's need. Intelligent I/O signals are available for optimum functionality.
Rinar Handling AB disclaims resn	onsibility for any errors or incomplete information in the published material and reserves the righ

Binar Handling AB disclaims responsibility for any errors or incomplete information in the published material and reserves the right omake changes.



Hedekullevägen 24 • SE-461 38 TROLLHÄTTAN • Sweden telephone: +46 (0)520 47 40 00 • e-mail: info.handling@binar.se www.binarhandling.com

